## THE STATE OF THE COLLEGE OF AGRICULTURAL AND LIFE SCIENCES

Michael P. Parrella, Dean Senate Agricultural Affairs Committee February 6, 2024






## **MORRILL HALL**



Ca. 1906



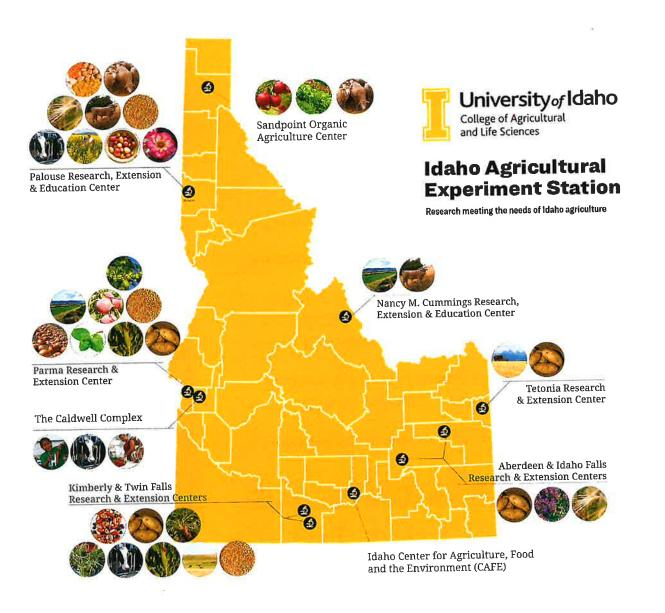
Today



### **CALS BY THE NUMBERS**

- Ranked 22<sup>nd</sup> top college of agriculture in U.S.
- Over 75,000 Idaho youth involved with UI Extension
  4-H Youth Development
- Over \$1M in scholarships awarded
  - Most of any college at U of I
- Only institution in Idaho to prepare ag teachers
  - 95/113 school districts have ag programs
  - 90% ag teachers have CALS degree
- Top college at U of I in research expenditures
  - 35% of sponsored project activity
  - Generated \$91 million in FY23

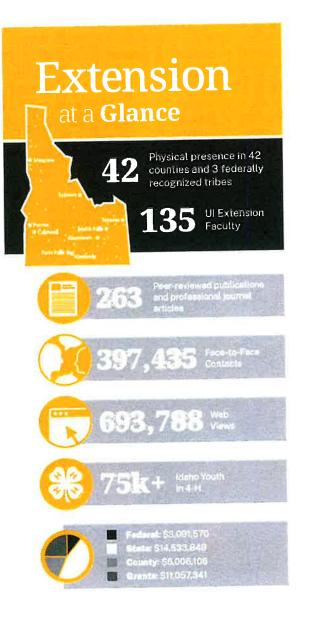




Ι

# UNIVERSITY OF IDAHO EXTENSION





#### UNIVERSITY OF IDAHO EXTENSION


- Provides reliable, research-based education and information to help people, businesses and communities solve problems, develop skill and build a better future.
- Statewide network transforms knowledge into solutions, focusing on topics that matter to you most:
  - Small- and large-scale sustainable agriculture
  - Home horticulture Idaho Master Gardeners
  - Natural resources
  - Health and nutrition Eat Smart Idaho
  - Food safety
  - Personal finance management
  - Community development Adult Computer Literacy
  - Youth Development Idaho 4-H

## STATEWIDE INITIATIVES



#### IDAHO CENTER FOR AGRICULTURE, FOOD AND THE ENVIRONMENT (CAFE)

- Building the nation's largest research dairy 2,000 cow herd
- Will improve the footprint of the Idaho dairy industry
- Conducting research at a scale representative of Idaho's industry
- Will provide critical teaching, research, Extension, outreach and workforce development
- Jan. 2023 Bids open for construction of research dairy
  - Apr 2023 Raised nearly \$9MM in private contributions; ongoing fundraising
  - May 2023 Construction began at research dairy
  - Early 2025 First cows milking at the research dairy



# I

#### INNOVATIVE AGRICULTURE & MARKETING PARTNERSHIP - IAMP

- \$55MM grant largest in university history
- 1 of 17 projects awarded to universities nationwide
- Unique in that project scope is entirely within Idaho
- Will incentivize adoption of production practices to enhance soil and water quality
- Participating commodities include beef cattle, barley, chickpeas, hops, potatoes, sugarbeets, and wheat
- Lead researchers currently building the infrastructure to enroll project participants



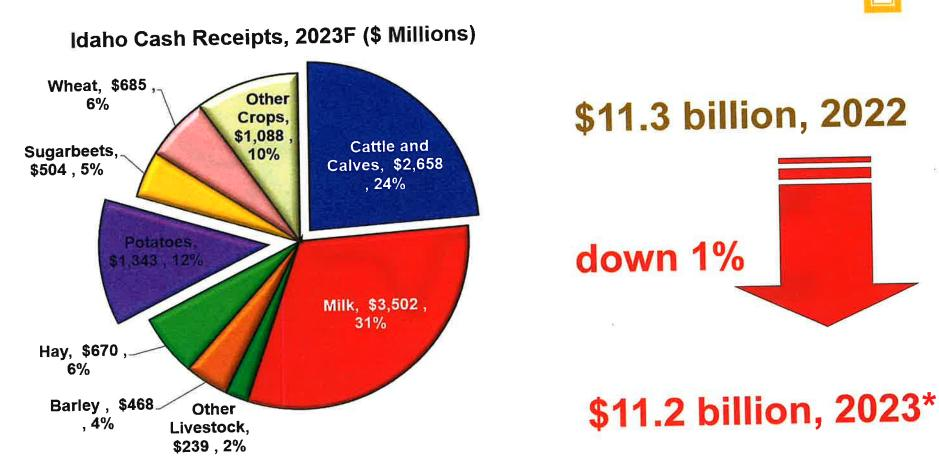
#### University of Idaho Extension

### THE FINANCIAL CONDITION OF IDAHO AGRICULTURE, 2023

Brett Wilder, Assistant Professor & Area Extension Educator Xiaoxue "Rita" Du, Assistant Professor

February 6, 2024

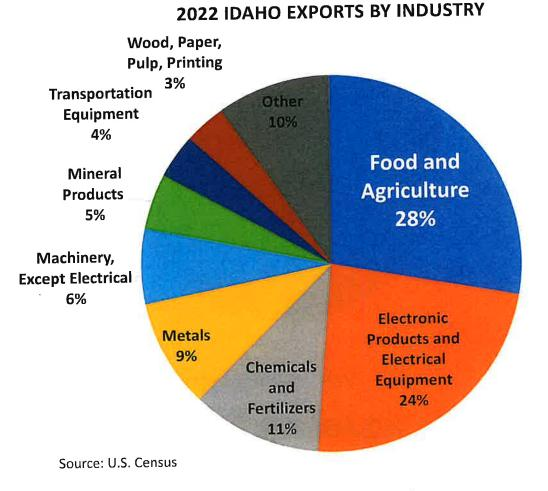
#### **2023 Just Below All-time Highs**



Source: University of Idaho



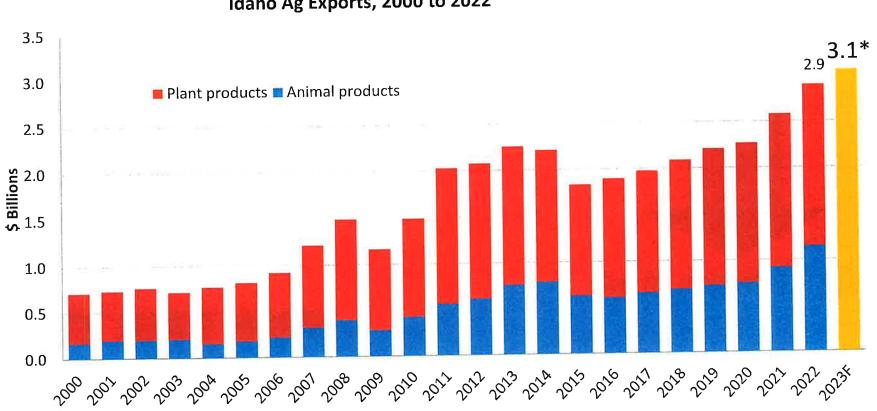
## Idaho Exports: Ag Over a Quarter



- 2022, Idaho's total export \$4.1 billion
- Food and Ag export \$1.1 billion
- 2022 Ag export at a record high
- Canada and Mexico 47%
- Dairy, potatoes, wheat



## **IDAHO AG EXPORTS AT RECORD HIGH IN 2022**



Idaho Ag Exports, 2000 to 2022

Source: USDA ERS




## Idaho 2023 Net Farm Income - Expected to be down

Revenues are expected to be down only 1%

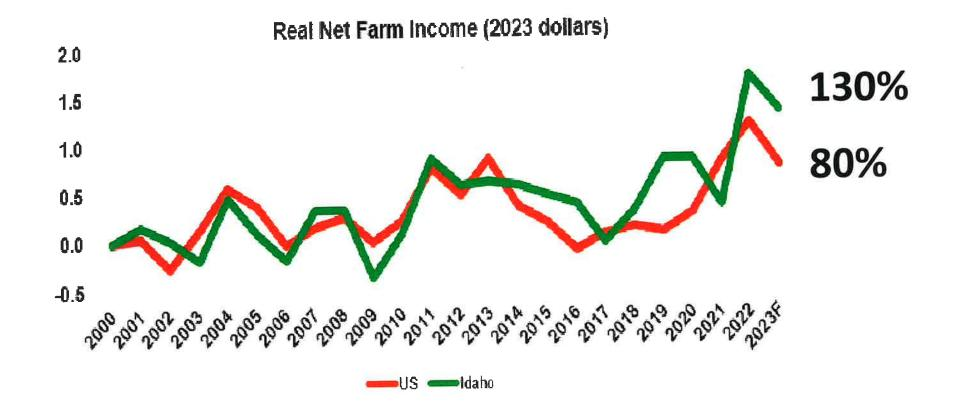
- Biggest decliner is Government Payments (Forecast down 22% to 153 million)
- Most inputs were flat or slightly lower
- What's driving tighter Net Income?
  - Interest expense expected to be up 42% (\$714 million)
  - Property taxes, net rents, labor, custom hire expenses and non-cash employee compensation are all expected to be up 4-10%

Source: University of Idaho





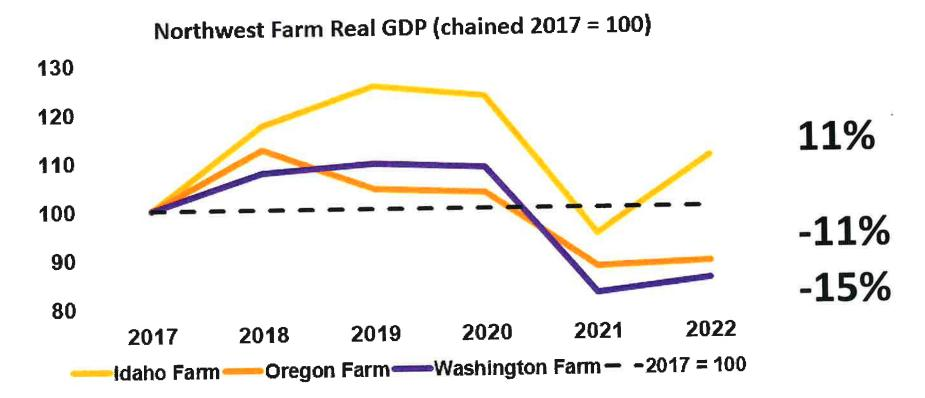
## Idaho vs US Real Net Farm Income



Source: USDA-ERS, University of Idaho



## **Idaho Farm GDP Leads the Northwest**

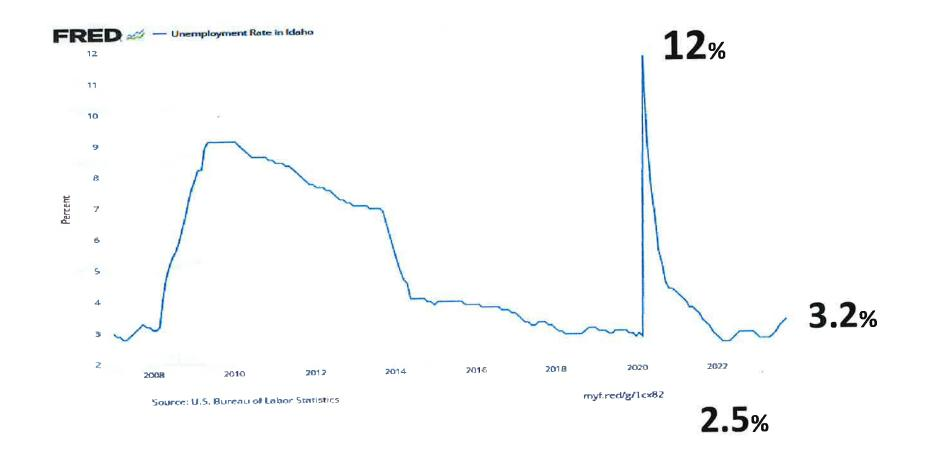


Source: BEA



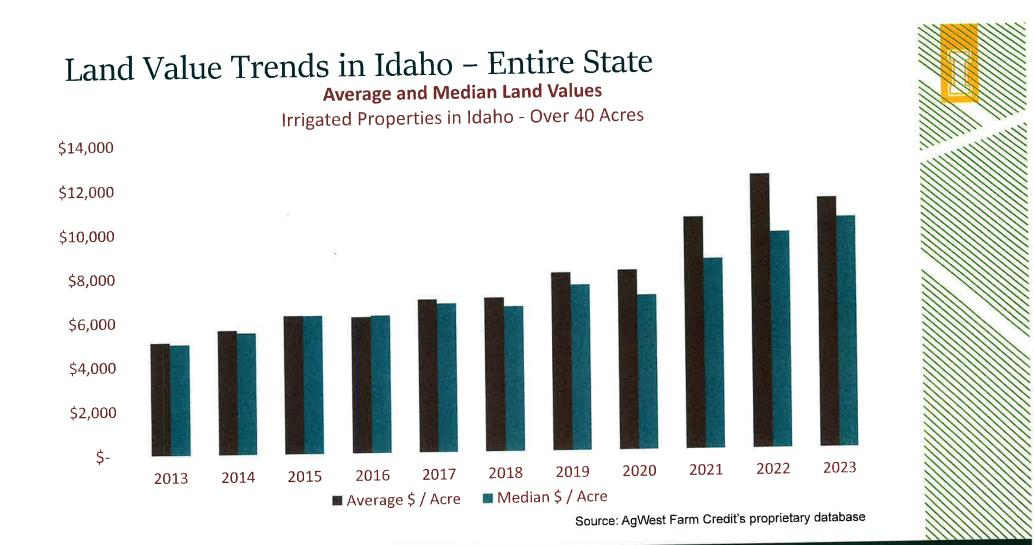
## Idaho Unemployment: Jan 2007 to Oct. 2023

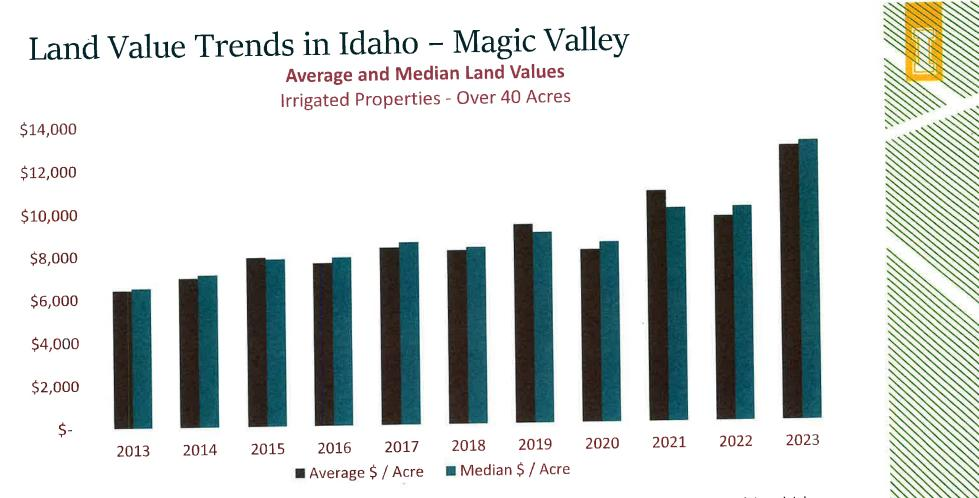
.



#### Land Value Trends in Idaho - Considerations

- The following graphs illustrate the average and median dollar per acre for agricultural properties in Idaho, forty acres and greater in size since 2013.
  - Included sales data is agricultural in nature, but includes a wide variety of property sizes and types
- The data is a macrocosm over a wide geographic area, based on AgWest Farm Credit's proprietary sales database.
- The data can be skewed by:
  - The influence of higher priced properties in certain locales
  - A higher number of transactions in lower priced areas relating to lack of supply of higher quality properties, thus affecting the average price.
- Unlike commodities where prices can change rapidly, real estate values typically change at a slower pace.
  - Confirmation of real estate transactions lags about 3-6 months.
- Anecdotal evidence suggests that the lower average prices shown (especially in 2023) is attributed to a lack of supply of high-quality properties rather than a decreasing demand or decreasing land values.
- There is strong demand for land across the state, with a limited supply available.





Source: AgWest Farm Credit's proprietary database

39

I

## **2024 OUTLOOK – MARGIN CRUNCH**

#### 2023 USDA

- All US NFI forecast down 17.4%
- All US Production expenses up 3.5% on average
- Bankruptcy rate at lowest level in 2023 since 2004
- Inflation and Interest Rates
- Exports continue to show strength
- Geopolitics are cause for concern
- How strong is the Consumer?