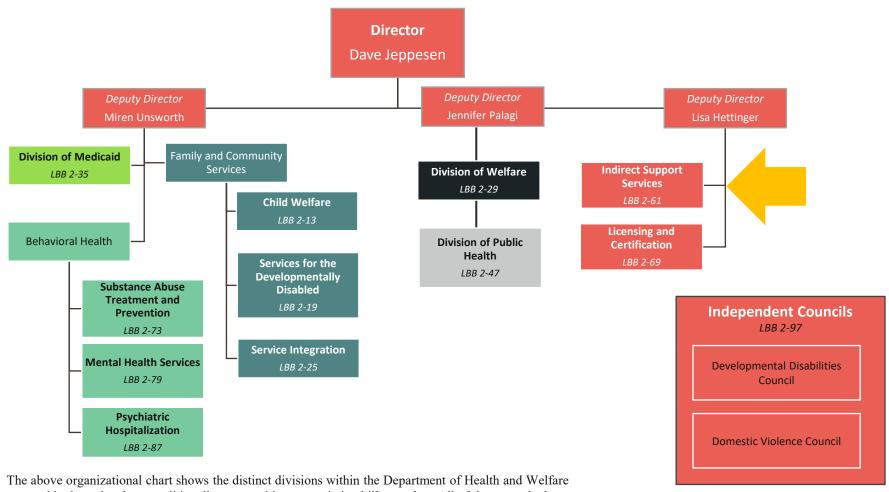


Created by: Jill Randolph, Budget & Policy Analyst Agency: **Department of Health and Welfare** Date: January 18, 2023

IDAHO LEGISLATIVE SERVICES OFFICE Division of Budget & Policy Analysis AGENCY OVERVIEW

Agency Summary & Statutory Authority

The Idaho Department of Health and Welfare provides services and regulatory programs in partnership with taxpayers, consumers, and providers to promote economic well-being, support vulnerable children and adults, enhance public health, and encourage self-sufficiency. [Chapter 10, Title 56, Idaho Code]



grouped by how they have traditionally appeared in appropriation bills together. All of the same shade appear in the same appropriation bill.

Attachment 2



Created by: Jill Randolph, Budget & Policy Analyst
Agency: **DHW – Indirect Support Services, LBB pg 2-61**Date: January 18, 2023

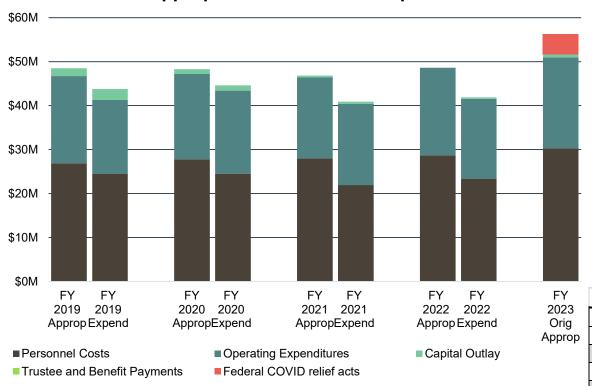
IDAHO LEGISLATIVE SERVICES OFFICE
Division of Budget & Policy Analysis

AGENCY OVERVIEW

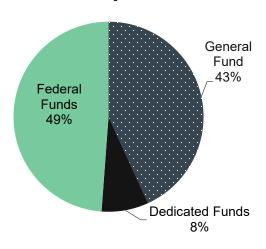
Agency Summary & Statutory Authority

Indirect Support Services provides administrative functions for the Department of Health and Welfare: (1) Office of the Director provides central policy direction; (2) Office of Legal Services provides legal advice, monitoring, and litigation services; (3) Office of Human Resources provides human resource functions, which include civil rights, workforce development, recruitment, process and system research, and employee relations; (4) Division of Information Systems plans and operates all data processing and IT activities; and (5) Division of Management Services, which contains three bureaus: (a) Bureau of Financial Services manages the budget and cash flow, controls the accounting and reporting process, performs internal reviews, and processes all personnel actions; (b) Bureau of Compliance provides support to the department's public assistance programs through the following units: (i) Criminal History; (ii) Internal Audit; (iii) Fraud Analysis; (iv) Medicaid Program Integrity; and (v) Welfare Fraud Investigations; and (c) Bureau of Operational Services manages physical assets, contracts, and

Total Appropriation and Actual Expenditures



4 year Average Total Expenditures



Indirect Support Services Average Vacancy Rates				
Fiscal Year	Authorized	Filled	Vacant	Percent
FY 2019	300.52	285.82	14.70	4.9%
FY 2020	300.60	279.23	21.37	7.1%
FY 2021	292.68	253.57	39.12	13.3%
FY 2022	288.27	255.82	32.45	11.3%
FY 2023	287.60	257.30	30.30	10.5%

*FY 2023 includes data through December 2022